BL 8015 BT JC

with central fixing (glass-glass) for double action residential and shower glass doors with zero point adjustability



Product features

- hydraulic hinge
- for use with glass-glass combinations
- with closing speed adjustment
- with zero point adjustment
- inner body anodized with special deep oxidation (20 micron)
- stop at + 90° and 90°
- automatic closing from + 80° and 80°
- version without covers



Technical data


Property	Value
Load capacity	80,0 kg
Overall length	108,0 mm
Overall width	152,5 mm
Overall depth	29,0 mm
Opening angle	+/- 90°

Quality marks

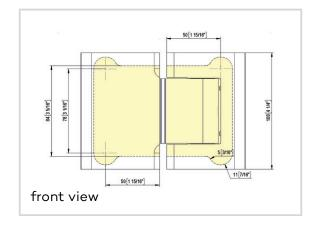


TÜV certification

Classification code



¹ The front digit indicates the torques achieved and the efficiency, the rear digit indicates the maximum door weight in accordance with EN 1154:2006. All other technical characteristics are specified in the technical data sheets.



01.07.2024 © SIMONSWERK GmbH

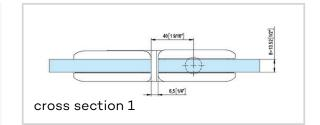
Despite the utmost care taken in the preparation of this data sheet, we cannot accept any liability for printing errors

or mistakes.

SIMONSWERK

BILOBA - BL 8015 BT JC

Hold open	+ 90°, - 90°
Automatic closing	+ 80°, - 80°
Glass thickness	8 - 13,52 mm
Temperature resistance	- 15,0°C to + 100,0°C
Max. door width	1000,0 mm



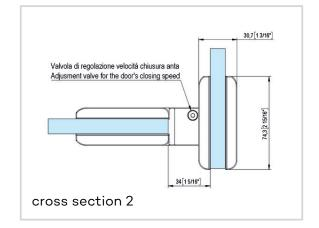
Notes

Violent opening further than 95° could unhinge the door. We suggest to install a door stop.

No Anti-Wind brake.

For doors with width less than 500 mm use items BL 8015 BT JC + BL 8015 BT JC SOL.

Covers to be ordered separately.



Combinations

BL 8015 BT JC C

Item versions

Finish VPE DIN Article number EAN raw (CO 000) pack of 1 DIN right and left hand D8015BTJC 8056895027617

01.07.2024 © SIMONSWERK GmbH

Despite the utmost care taken in the preparation of this data sheet, we cannot accept any liability for printing errors